




# PA120 MICRO TWEEZERS

## **PA120/MICRO HOT TWEEZERS**



### **INSTALLATION**

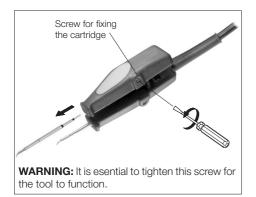


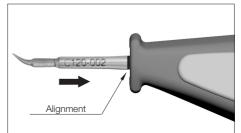
Connectable control units: **DI**, **DD** and **RM** 

Connectable compact line: CP



#### CHANGING THE CARTRIDGE





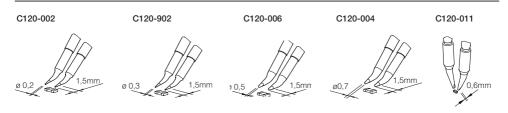
**Important:** It is esential to insert the cartridge till the end for a good connection.

Take the mark ► as reference and check that both tips of the tweezer coincide.

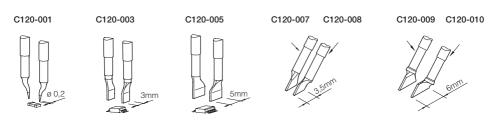
#### **CARTRIDGE RANGE**

PA120-A has an individual temperature control for each cartridge so it is supplied individually.

#### CHIPS COMPONENTS



#### **DUAL IN LINE**



Consult our wide range of cartridges with more than 300 references in **www.jbctools.com.** For special cartridges contact with our distributor.



This product should not be thrown in the garbage.



#### WARRANTY

JBC's 2 years warranty guarantees this equipment against all manufacturing defects, covering the replacement of defective parts and all necessary labour.

Warranty does not cover product wear due to use or mis-use.

In order for the warranty to be valid, equipment must be returned, postage paid, to the dealer where it was purchased enclosing this fully filled in, sheet.

ERIAL N°	
TAMP OF DEALER	
ATE OF PURCHASE	_